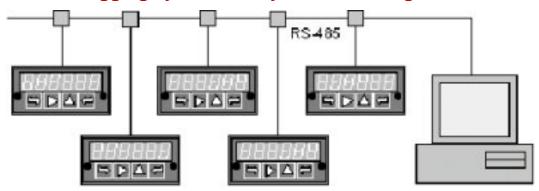


# **VPI-LOG** Datalogging Software

Create a Datalogging system from your VPI/VSI digital indicators



# Concept

**Load Cell Central's VPI-LOG datalogging software** turns a PC connected to up to 31 VPI/VSI Series indicators into a powerful, low-cost datalogging system. The instruments can be any mix of digital panel meters, counters and timers.

**Data can be displayed** on the computer screen in the form of up to 64 simulated panel meters in 4 groups (or screens) of up to 16 meters each. The on-screen simulated meters can show the readings and alarm indications of selected actual meters, or show values other than those normally displayed by meters, such as peak value. They can also show calculated parameters or weighted averages that combine data from multiple meters. For example, a virtual meter can display watts, obtained by multiplying the current reading from one meter and the voltage reading from another meter. Available operands are multiply, divide, add, and subtract, with parentheses to allow complex expressions. A virtual meter can also totalize analog readings over time, for example to display kilowatt-hours from watts, or totalized volume from flow rate. The on-screen position and appearance of individual meters is user selectable to achieve meaningful groupings.

**Data can be logged** from selected meters into an ASCII file, which is easily imported into MS Excel for graphing and analysis. User settable parameters include the logging time interval in seconds, the separator character (normally a comma), and header data (with or without time and date). Data files can be password protected.

# **Hardware**

Up to 31 VPI/VSI Series indicators can be connected to the PC in addressable multidrop fashion using a single RS-485 line. Each of the displays must be equipped with an RS-485 board (M485 option). A single VPI/VSI can be connected to a PC using an RS-232 line. That VPI/VSI must be equipped with an RS-232 board (M232 option).

The computer must be PC compatible, operate under MS Windows 95 or higher, and have an available COM1 or COM2 serial port.

Toll Free: 1-800-562-3235

Email: sales@800loadcel.com

Ph: 1-570-265-5015

Fax: 1-570-265-5148

Load Cell Central 216 Main St. / PO Box 91 Monroeton, PA 18832 Web: www.800loadcel.com

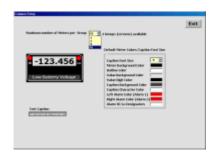


## **Software Installation**

VPI/VSI Series Datalogging Software can be emailed on request. To install, double-click on the setup file and follow the on-screen directions.

The free download version allows operation in the Demo Mode, which provides a good indication of the capabilities of the software. Connection to actual instruments requires a 12-digit activation code, which will be emailed by Load Cell Central upon payment of \$245. This code must be installed within 10 days of issue. If a purchased code has expired because it was not installed within 10 days, please contact Load Cell Central, and a new code will be issued at no charge.

# **Sample Screens**



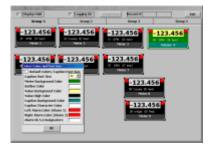
#### VPI-LOG Common Datalogging Setup Screen for Simulated Meters

This screen allows selection of the number of meters per group (up to 4 groups), default meter colors, and default font size for meter captions.



#### VPI-LOG Datalogging Meter Setup for Groups 1 & 2

This screen allows for setup of I.D., Caption, Type, Serial Address, and Item Number for each meter. The Type can be DPM, Counter, Weight Meter, or Virtual Meter. For a Weight Meter, the Item Number to be displayed can be Net, Gross, or Peak. For Hardware (or actual) meters, Set point 1, Set point 2, and Decimal Point can be entered. For Virtual meters, a formula is entered.



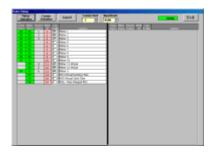
## **VPI-LOG Datalogging Screen Setup for Group 1**

This screen provides for the spatial layout of the meters to be displayed for Group 1. Right-clicking on any meter brings up a window with allows selection of font size and color scheme for that meter. In the example shown, Meter 4 has a green and yellow custom color scheme.

Load Cell Central 216 Main St. / PO Box 91 Monroeton, PA 18832 Web: www.800loadcel.com Toll Free: 1-800-562-3235 Ph: 1-570-265-5015 Fax: 1-570-265-5148 Email: sales@800loadcel.com



# Sample Screens (continued)



### **VPI-LOG Datalogging Setup Screen**

This screen specifies the Com Port (1 or 2) and Baud Rate (300 to 19200). It also allows individual meters to be selected for datalogging.



#### **VPI-LOG Datalogging Start Screen**

This screen allows final setup before running. The Display Interval and Datalogging Interval can be separately set in seconds. The Data Separator (normally a comma) can be selected. Other selectable parameters are a Header Record, and for each data record, a Time Stamp, Date Stamp, Alarm Data, and Zero Suppression.



## VPI-LOG Datalogging Run Screen for Meter Group 1

The display is updated for each meter in real time, including any alarm indications, while data is also written to disk. Similar screens are available for Groups 2-4.



#### VPI-LOG Typical Datalogging Help Screen

Pressing on *Help* on the top menu bar brings comprehensive help screens, avoiding the need for a printed manual for the Datalogging Software. The screen to the left is for the Demo Mode, which does not require a connection to actual meters.

In the interests of continued product development, Load Cell Central reserves the right to alter product specifications without prior notice.

Load Cell Central 216 Main St. / PO Box 91 Monroeton, PA 18832 Web: www.800loadcel.com Toll Free: 1-800-562-3235 Ph: 1-570-265-5015 Fax: 1-570-265-5148 Email: sales@800loadcel.com